

SIZE: 90\*90\*205 CM

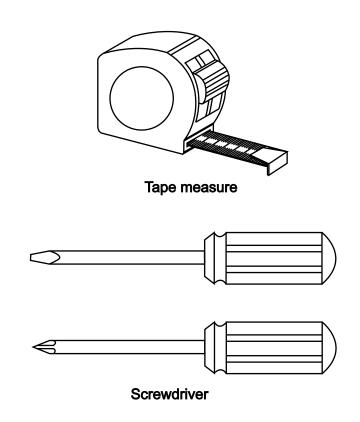
#### **Tools Required(not Supplied)**

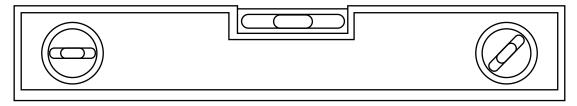
when you're ready to start.make sure that you have the following tools to hand, plenty or space and a clean dry area for assembly.

Two people are needed.

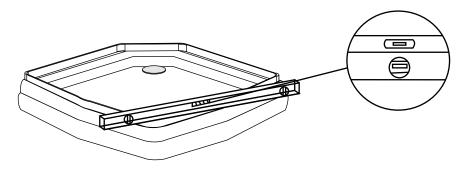
Please note:altough these instructions are comprehensive, We always recommend that a technically competent installer should undertake installation.

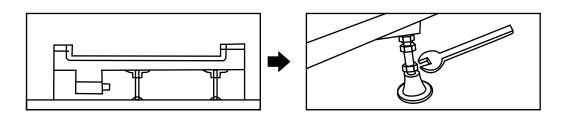


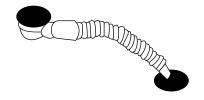




**Spirit Level** 







Lift the rear part of bottom basin, and then insert one end of the pipe into the drainage hole

